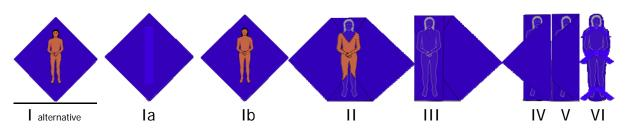
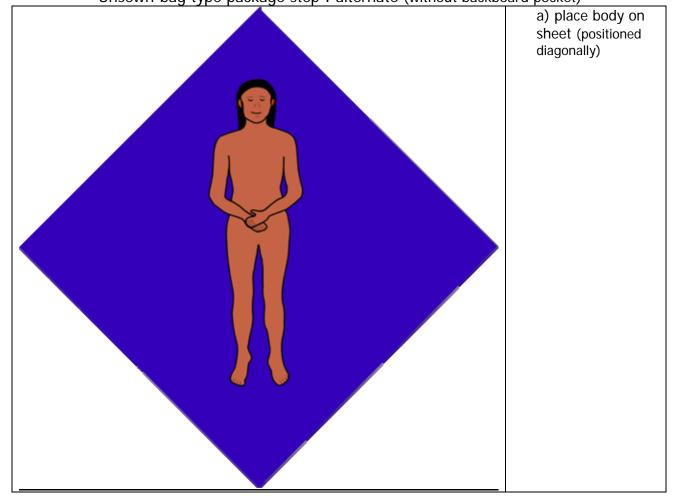
Unsewn-bag type shroud package style

Use a queen-sized sheet for those under 6 feet tall, and a king-sized one for those over 6 feet tall — or equivalent-sized pieces of material sewn into the same shape/size: sheet/material must be biodegradable — cotton, silk, hemp, bamboo, etc. — and be a dense thread-count. This type can't use handles, but can have a backboard for stability in moving the body.




Pattern Instructions
Unsewn-bag type package step I alternate (without backboard pocket)



Package type package step la

(with backboard pocket, which can be placed on the outside or inside of the sheet — backboard should be length of body and at least 8 inches wide)



- a) cut a piece of sturdy material the same length as the body and at least 10-12 inches wide
- b) turn top edge (1 inch) and sew
- c) turn about 1 inch in both lengthwise sides and bottom and press
- d) place strip in exact middle of sheet (in diagonal position) and sew both lengthwise sides and bottom to the sheet (leaving top end open), with two sets of stitching (for strength)

If backboard pocket is placed on the inside, you need to put the board in before the body

